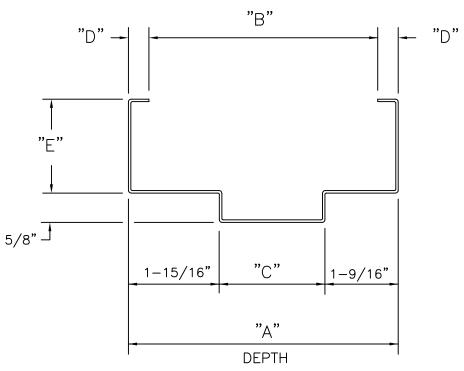
ASSA ABLOY

SERIES SU STEEL FRAMES (UNEQUAL RABBET)

FOR 1-3/4" THICK DOORS STANDARD WALL APPLICATION, HANDED

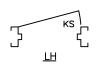


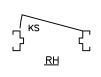
(Conversion: 1" = 25.4 mm, e.g., 1-3/4" = 44.45 mm)

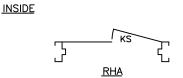
DEPTH	А	В	С	D	E		
					HEAD & JAMBS	HEAD & JAMBS	
434	4-3/4"	3-3/4"	1-1/4"	1/2"	2"	1"	
534	5-3/4"	4-7/8"	2-1/4"	7/16"	2"	1"	
634	6-3/4"	5-3/4"	3-1/4"	1/2"	2"	1"	
734	7-3/4"	6-3/4"	4-1/4"	1/2"	2"	1"	
834	8-3/4"	7-3/4"	5-1/4"	1/2"	2"	1"	

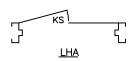
Series SU, double rabbet frames (with unequal rabbets) are also available in a range of depths from: 4-5/8" thru 14" in 1/8" increments. 4" face heads with 2" face jambs are also available in selected sizes.

OUTSIDE

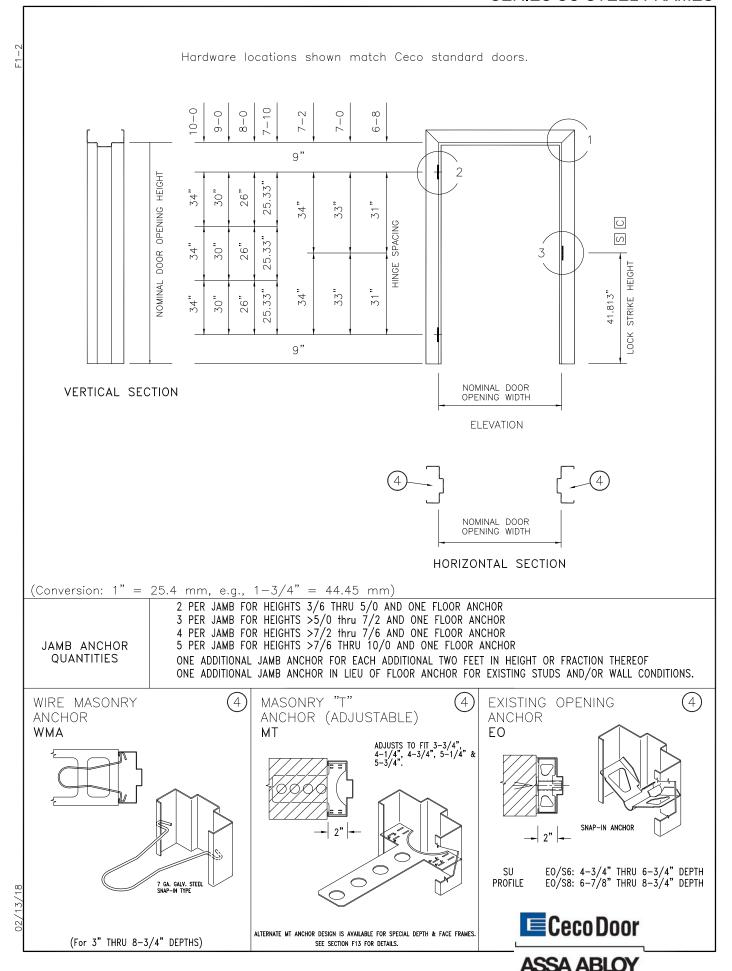


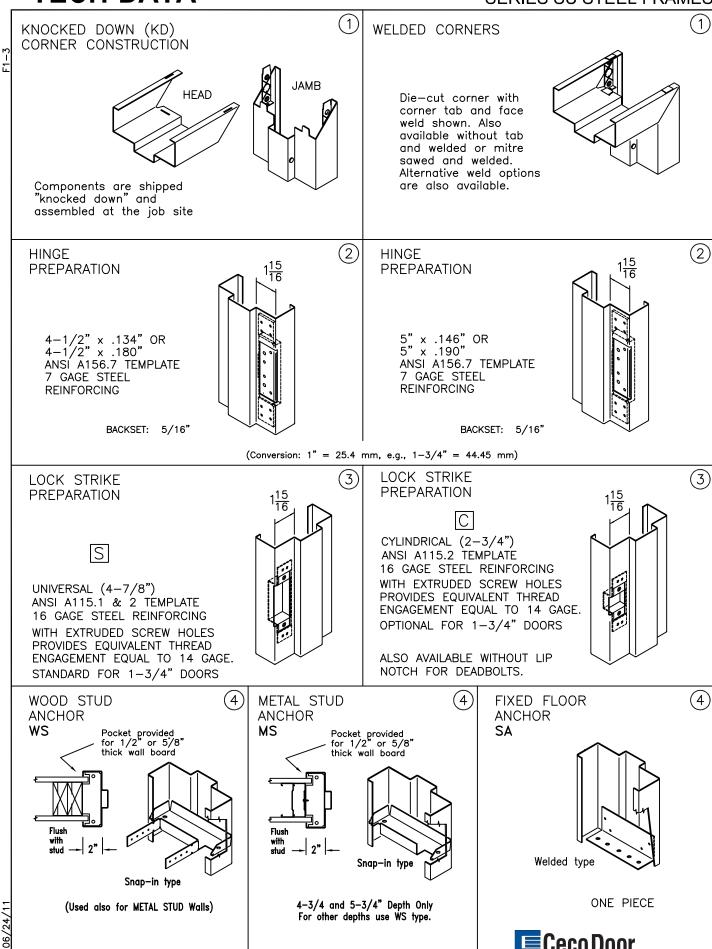






"KS" = KEY SIDE





□Ceco Door

STANDARD SIZES NOMINAL DOOR OPENING

WID	HEIGHT		
SINGLE	DOUBLE	ПЕІВПІ	
2'-0" 2'-4" 2'-6" 2'-8" 2'-10" 3'-0" 3'-4" 3'-6" 3'-8" 3'-10" 4'-0" 5'-0"	4'-0" 4'-8" 5'-0" 5'-4" 5'-8" 6'-0" 6'-8" 7'-0" 7'-4" 7'-8" 8'-0" 10'-0"	6'-8" 7'-0" 7'-2" 7'-10" 8'-0" 9'-0" 10'-0"	

FIRE DOORS

LABELING AGENCIES:

- UNDERWRITERS LABORATORY
- · WARNOCK HERSEY
- FACTORY MUTUAL

TEST: UL10B, UL10C, Ul1784 & NFPA 252

- RATING: 20 MIN, 3/4 HR, 1 HR, 1-1/2 HR, OR 3 HR
- MAX. SIZE: 40 x 100 SINGLE 80 x 100 PAIR

Not all ratings are available in all sizes, designs and materials.

Hourly classifications are not shown on label unless class is less than 3 hours.

PRODUCT SPECIFICATIONS:

Steel door frames shall be as manufactured by Ceco Door Products, Milan, TN or Mason City, IA USA. They shall conform to the Steel Door Institute guide specification, ANSI A250.8. See chart below for performance classifications.

Series SU frames for 1-3/4" doors are formed from commercial quality cold rolled steel conforming to ASTM A1008 ...or (optional) hot-dipped galvanized steel conforming to ASTM A924 and A653 - see chart below.

Frames are knocked down (K.D.) field assembled type or welded unit type. Head and jamb members of K.D. frames have diecut mitered corners that interlock rigidly when field assembled. Integral door stops are 5/8" high. Jambs are sized to suit wall applications. Twist-in anchors are available for new masonry, wood stud, metal stud, or existing opening wall conditions (indicate which). Floor anchors or extra jamb anchors are provided to anchor sill. Welded-in jamb anchors are also available.

Hardware Provisions: Frames are handed. Hinge jambs are mortised for 4-1/2" or 5" high, standard and heavy weight hinges (specify which). 7 gage steel reinforcements are welded in place and are drilled and tapped for fasteners in accordance with ANSI A156.7. The strike jamb is prepared for 4-7/8" universal or 2-3/4" cylindrical strike in accordance with ANSI A 115.1 &2 (specify which). Plaster guards are provided. Optional closer reinforcement is a 14 gage steel formed steel sleeve (12 gage upon request). 3 mute holes are provided per strike jamb and 2 for double swing heads.

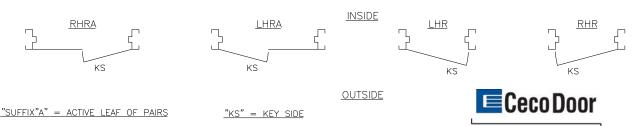
Paint: Steel door frames are provided with one coat of oven-cured neutral color primer paint. Primer coat shall conform with ANSI A250.10. The primer coat is a preparatory base for necessary finish painting. "Colorstyle" finish coat is also available on K.D. frames from a selection of standard colors (optional). Colorstyle finish is electrostatically applied, oven-cured urethane enamel, and shall conform to ANSI A250.3. For accurate color selectors ask for a Ceco Colorstyle chart.

MATERIAL

DOOD FRANK MATERIAL	LEVEL	C.R.	GALV	
DOOR FRAME MATERIAL	LEVEL		A60	G90
16 Gage Steel	Heavy or Extra Heavy Duty	STD	OPT	OPT
14 Gage Steel	Maximun Duty	STD	OPT	OPT

(Conversion: 1" = 25.4 mm, e.g., 1-3/4" = 44.45 mm)

Physical Endurance Meets ANSI A250.4 Performance Test — 16 & 14 gage Level: steel: Level A (1,000,000 Cycles)



05/03/17

ASSA ABLOY, the global leader in door opening solutions.